



## INDIA

June 15, 2023

Indian government bond yields edged higher for a second consecutive session on Thursday, after the U.S. Federal Reserve signaled further rate hikes in 2023, dampening sentiment.

The benchmark 7.26% 2033 bond yield ended at 7.0408%, after closing at 7.0069% in the previous session. It has risen five basis points (bps) in the last two sessions.

Traders said that markets are now pricing a delayed possibility of rate cuts, both globally as well as domestically.

The U.S central bank on Wednesday held rates after hiking by an aggregate of 500 bps for 10 consecutive meetings to 5.00%-5.25%. However, officials flagged that borrowing costs may still need to rise as the Fed reacted to a stronger-than-expected economy and a slower decline in inflation.

The Fed's move comes a week after the Reserve Bank of India (RBI) paused for the second consecutive time but stressed on achieving its 4% inflation target, which led to a selloff in bonds. Bond yields are expected to be rangebound, with the benchmark yield seen at 6.98%-7.05% for the next few days

Oil prices rose on Thursday after a plunge the previous day, as data showed a jump in refinery runs at the world's top crude importer China, but a weak economic backdrop capped gains.

The Indian rupee weakened 0.10% versus the U.S. dollar, and quoted at 82.18 per dollar as domestic trade deficit widened to a five-month high and the U.S. Federal Reserve signaled more rate hikes.

Repo: The weighted average call rates in the interbank segment increased to 6.57% vs 6.54% as on the previous day while that the TREP segment increased to 6.48% vs 6.45% as on the previous day.

## Market Observations

#### <u>G-sec</u>

- Demand was seen in 1 and 2 months T-bills by MFs between 6.70 - 6.74 levels.

- Demand was seen in 3-year G-sec by banks and major sellers were mutual funds and Life insurances.

- Banks and PD's were seen selling 10 & 11-year SDL's

#### **Corporate Bonds**

- Mutual funds were on the buying side in the 2025-26 segment.

- Insurance companies were buying in the longer end and Mutual funds were selling in the same segment.

## CP/CD

- Market was active in the 3-month and 1-year segment.

GOI Yield	15-Jun	14-Jun	8-Jun	15-Ma y
1 Year	6.850	6.850	6.850	6.970
5 Year	6.986	6.962	6.980	6.953
10 Year	7.041	7.007	7.022	7.006

AAA Bmk	15-Jun	14-Jun	8-Jun	15-Ma y
1 Year	7.45	7.45	7.40	7.45
5 Year	7.47	7.47	7.43	7.48
10 Year	7.42	7.42	7.40	7.50

CD	15-Jun	14-Jun	8-Jun	15-Ma y
3 Month	6.98	6.98	6.90	7.15
6 Month	7.20	7.20	7.20	7.35
1 Year	7.40	7.40	7.40	7.50

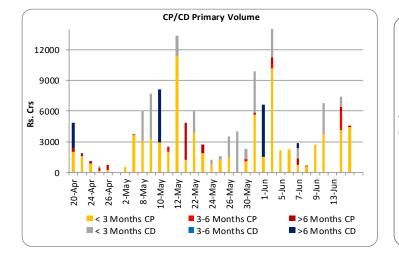
СР	15-Jun	14-Jun	8-Jun	15-Ma y
3 Month	7.08	7.08	7.00	7.25
6 Month	7.30	7.30	7.30	7.45
1 Year	7.50	7.50	7.50	7.60

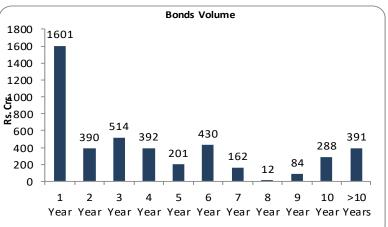
OIS Rate	15-Jun	14-Jun	8-Jun	15-Ma y
1 Year	6.65	6.63	6.65	6.58
2 Year	6.34	6.31	6.33	6.21
3 Year	6.23	6.20	6.22	6.06
5 Year	6.16	4.15	6.13	6.02

	15-Jun	14-Jun	8-Jun	15-Ma y
Sensex	62,918	63,229	62,849	62,346
Nifty	18,688	18,756	18,635	18,399
USD/INR	82.18	82.10	82.56	82.30
Gold (USD)	1,929	1,943	1,968	2,021
Oil (USD)	73.94	73.20	75.96	75.23

NDF	15-Jun	14-Jun	8-Jun	15-May
3 Month	82.50	82.29	82.77	82.58
1 Year	83.59	83.41	83.85	83.99
2 Year	85.56	85.41	85.96	86.34
3 Year	88.20	88.06	88.71	89.24







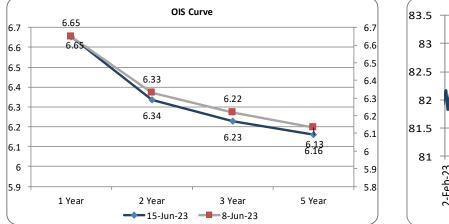
ear chmarks	15-Jun	14-Jun	8-Jun	15-Ma y	Top Traded Securities	Volume	15-Jun	14-Jun	8-Jı
dia	7.04	7.01	7.02	7.00	5.74 2026	125	6.97	6.95	6.9
JS	3.83	3.80	3.71	3.51	7.38 2027	_	6.99	6.96	6.98
South Korea	3.68	3.64	3.63	3.33					
Russia	10.91	10.92	10.84	10.68	7.10 2029	-	7.03	7.00	7.01
Brazil	11.23	11.37	11.13	11.93	6.54 2032	10	7.09	7.06	7.07
Germany	2.51	2.45	2.42	2.31	7.26 2032	#VALUE!	7.08	7.05	7.06
China	2.68	2.65	2.71	2.73	7.54 2036	-	7.15	7.12	7.12

	DEBT				EQUITY		T	OTAL (Rs.Crs	;)
	Gross	Gross	Net	Gross	Gross	Net	Gross	Gross	Net
MF	Purchase	Sales	Investment	Purchase	Sales	Investment	Purchase	Sales	Investment
12-Jun-23	5319	3783	1536	7418	6870	548	12737	10653	2084
	DEBT				EQUITY		тс	OTAL (Rs. Cr	5)
	Gross	Gross	Net	Gross	Gross	Net	Gross	Gross	Net
FII	Purchase	Sales	Investment	Purchase	Sales	Investment	Purchase	Sales	Investment
	190	210	-21	10499	8636	1863	10688	8846	1842

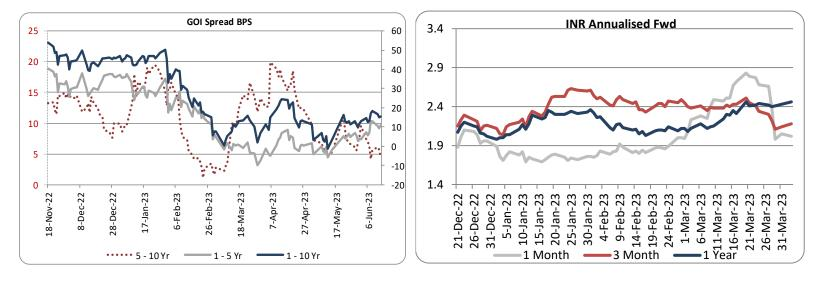
INDICATORS	PERIOD	ACTUAL	PRIOR
GDP Quaterly (%)	Ma r-23	6.1	4.4
CAD (\$ Bn)	Dec-22	-18.2	-30.9
Trade Deficit (\$ Bn)	Dec-22	-72.7	-78.3
WPI (%)	Ma y-23	-3.5	-0.9
CPI (%)	Ma y-23	4.3	4.7
IIP (%)	Apr-23	4.2	1.1
PMI Manufacturing	Ma y-23	58.7	57.2
PMI Service	Ma y-23	61.2	62

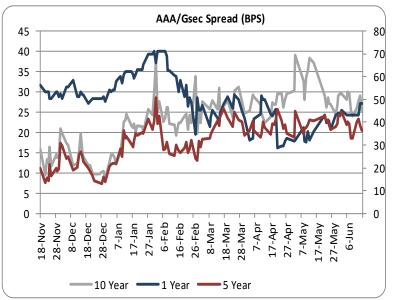
Economic Calender	Country	Date	Poll	Prior
Repo Rate	India	8-Jun-23	6.5	6.5
GDP YY	Euro Zone	08-Jun-23	1.20	1.30
CPI	China	09-Jun-23	-	0.10
CPI	Russia	09-Jun-23	2.40	2.30
CPI	Germany	13-Jun-23	-	6.10
GDP YY	UK	14-Jun-23	-	0.30
WPI	India	14-Jun-23	-	(0.92)
Retail Sales	Brazil	14-Jun-23	-	3.20

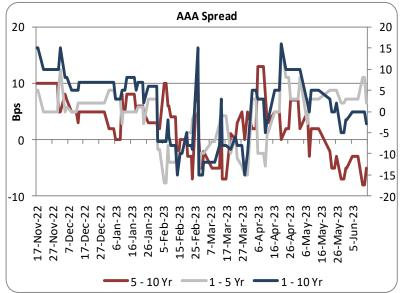




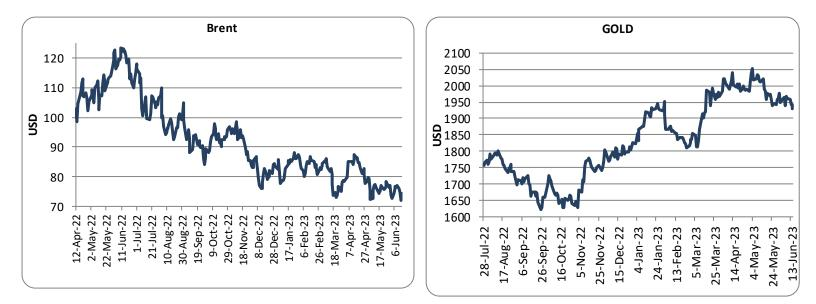












Sources: Reserve Bank of India, Bloomberg, Reuters, CCIL and FIMMDA.

# LKP SECURITIES LTD., 203, Embassy Centre, Nariman Point, Mumbai- 400021

The information in this document has been printed based on publicly available information, internal data and other reliable sources believed to be true and is for general guidance only. While every effort is made to ensure the accuracy and completeness of information contained, the company makes no guarantee and assumes no liability for any errors or omissions of the information. No one can use the information as the basis for any claim, demand, or cause of action. Nothing contained in this publication shall constitute an offer to sell/purchase or an invitation/ solicitation to do so for any Government Security, Currency, Security, and Equity. LKP Securities Ltd. accepts no liability whatsoever for any loss, howsoever arising, from any use of this document, its contents or otherwise arising in connection therewith.

For any queries contact - LKP Securities Ltd. Ph: (91-22) 66306555 Fax: (91-22) 2284 2415 E Mail: FixedIncomeResearch@lkpsec.com

Visit our website - http://www.lkpsec.com/